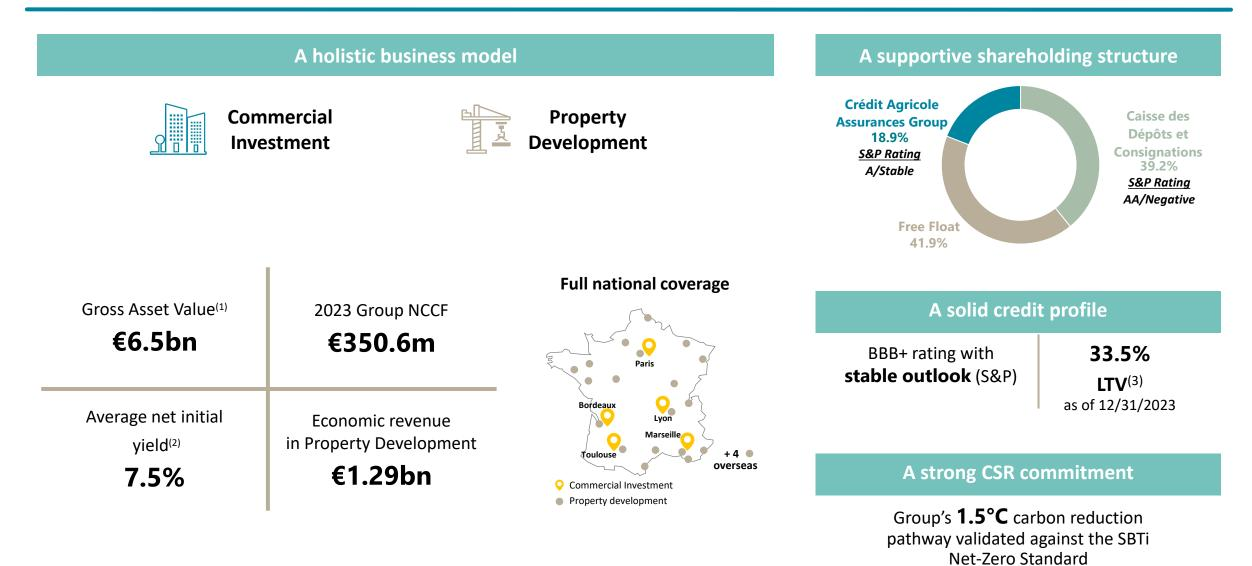
Icade March 2024

CSR INVESTOR PRESENTATION





Icade at a glance



Figures as of 12/31/2023

(1) Group share

(2) For operating properties, annualized net rental income from leased space plus potential net rental income from vacant space at estimated rental value, divided by the appraised value of leasable space including duties – Group share
 (3) Including duties

CSR Investor Presentation – 2

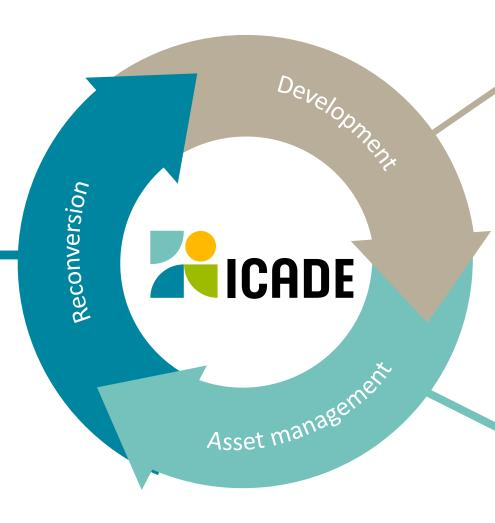
Introduction: new strategic plan ReShapE 2024-2028

- CSR Strategy overview
- 2. Low Carbon strategy
- **3** Biodiversity strategy
- **4**. Other CSR Results
- **5.** Focus on sustainable finance
- 6. Outlook
 - Appendices



Acting as a responsible and integrated player throughout the value chain

- Urban reuse and recycling
- Know-how in reshaping assets to new demands and environmental priorities



- Unique access to lands & local communities
- Recognized expertise to develop large and complex mixed-use projects
- Strong track record in multi-asset classes (e.g. housing, offices, light industrial, data centers...)
- Low-carbon and biodiversity best in class

- Proven asset management skills
- Tailor-made customer-centric solutions
- Investment in efficient and innovative solutions



Icade 2024-2028 strategic plan

Adapt office portfolio to new demands

- Assets and tailor-made offering suited to clients' needs
- Pipeline focused on selective projects
- Reconversion/sale of specific assets

Accelerate diversification

- Light industrial
- Student housing
- Data Centers

Develop and invest in 2050 city

- Holistic model to build the mixed-use districts
- Solutions to meet low carbon and biodiversity challenges
- Innovation at every scale

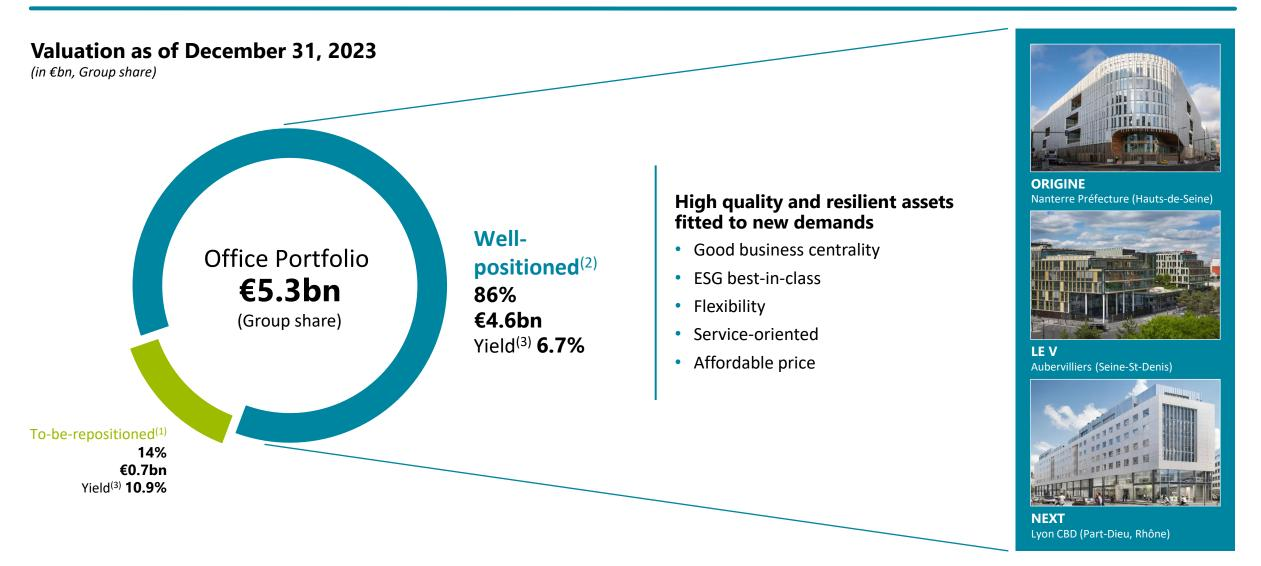
Maintain solid financial policy

- Cautious debt management
- Well balanced capital reallocation between investment and debt repayment
- Focus on value accretive projects



INTRODUCTION: NEW STRATEGIC PLAN RESHAPE 2024-2028

86% of our offices are well-positioned to changing uses and expectations



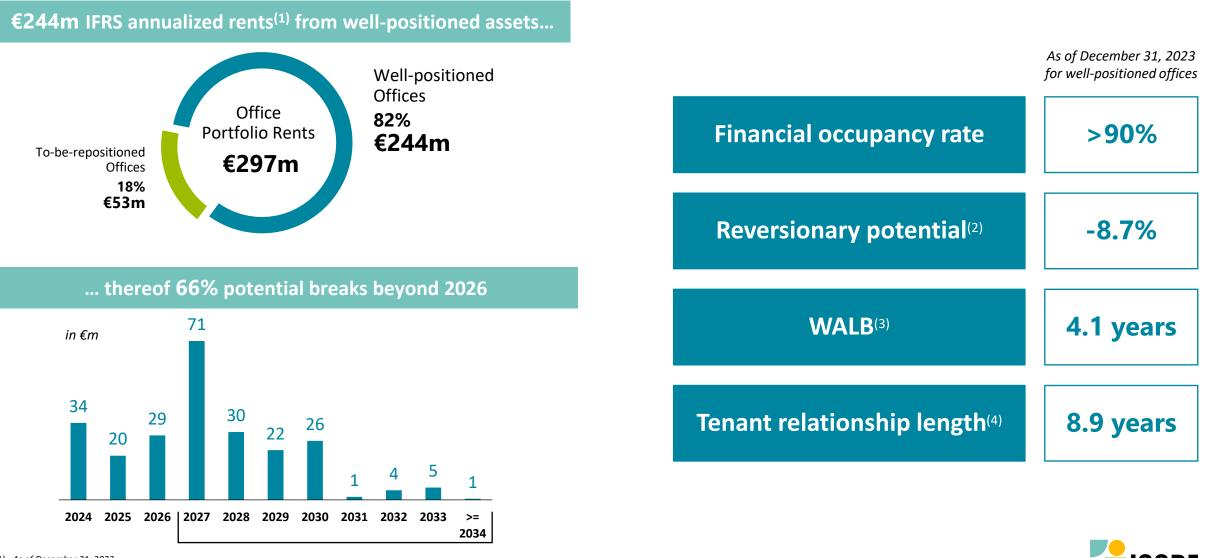


(1) Stand alone offices: €0.5bn (70%) / Business Park offices €0.2bn (30%)

(2) Stand alone offices: €4.0bn (87%) / Business Park offices €0.6bn (13%)

INTRODUCTION: NEW STRATEGIC PLAN RESHAPE 2024-2028

Solid operational KPIs for well-positioned offices, limited downside on future renewals



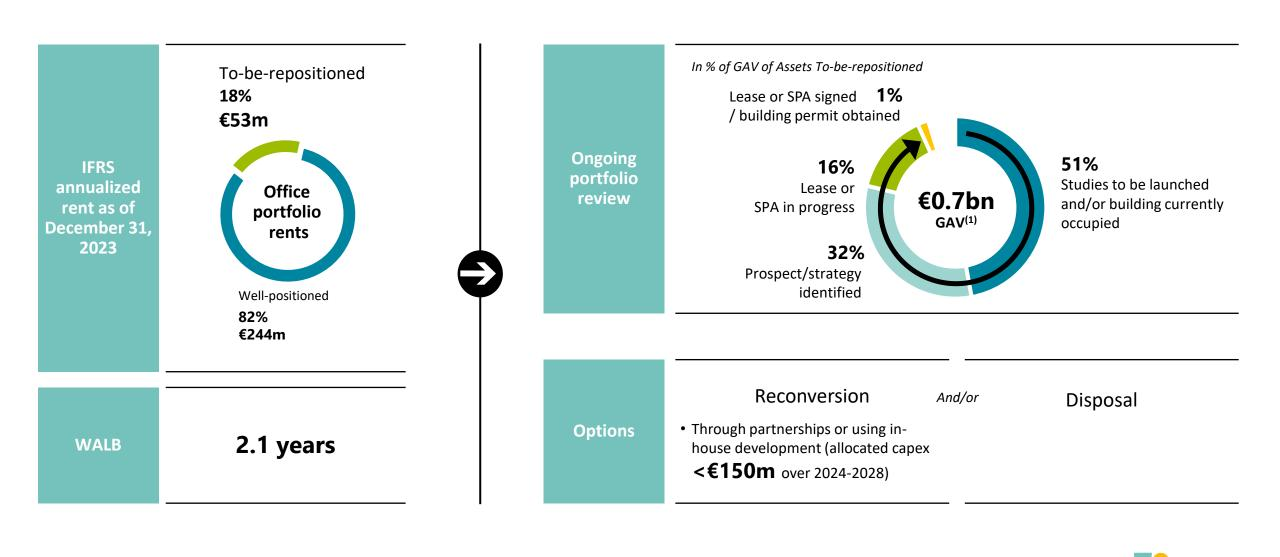
(1) As of December 31, 2023

(2) Market rent vs in-place rent as at December 2023

(3) Including termination compensation owned by tenants in the event of departure

(4) Average number of years the tenants have been present in their premises for

A limited portfolio of assets to-be-repositioned in the mid-term





INTRODUCTION: NEW STRATEGIC PLAN RESHAPE 2024-2028

Further diversification through three priority growth segments



Light industrial

- **Fast-growing market** (+7% average annual increase in rents in Paris region)
- **Diversified portfolio** (€703m GAV, Group share) **attracting international players**



Student housing

- Structurally undersupplied market with > 95% occupancy rates
- Solid track-record as a property developer (16 properties delivered since 2015: 4,057 units)



Data Centers

- **Strong absorption capacity** (63 MW new supply for 46 MW take-up in Paris region in 2022)
- Track record with 5 operational data centers (18 MW capacity)



LENÔTRE CULINARY SCHOOL (Paris Orly-Rungis Business Park)



CITYPARK (Levallois-Perret)




EQUINIX (Portes de Paris Business Park)

- ✓ Development potential on Icade's land banks
- ✓ Decrease in the proportion of offices in the portfolio
- ✓ Possible partnerships for additional equity contributions



Our conviction: the 2050 mixed-use and sustainable city





INTRODUCTION: NEW STRATEGIC PLAN RESHAPE 2024-2028

Rungis Area – An industrial and commercial district adjacent to the residential neighborhood



🛛 Data Center 📃 Ligh

Light industrial

Hotel⁽¹⁾

Residential⁽²⁾ Office⁽¹⁾





(2) Some residential plots were delivered in June and July 2021

INTRODUCTION: NEW STRATEGIC PLAN RESHAPE 2024-2028

Esterel Nord – A residential/industrial project lead as both a developer and an investor





From 4 single-use buildings of **20,947 sq.m** to a mixed-use district of **38,400 sq.m**

No demolition

Increase of green spaces from **9,700 sq.m (23%)** to **13,500 sq.m (31%)**⁽¹⁾

11,000 sq.m light industrial Capex €11m Annualized rent c.€2m YoC >7%

 ~ 600 residential units (incl senior housing, coliving, etc)
 Turnover €100m⁽²⁾
 Margin €8m⁽²⁾

IRR > 11%



(1) Relative to total surface area(2) Est. Group share

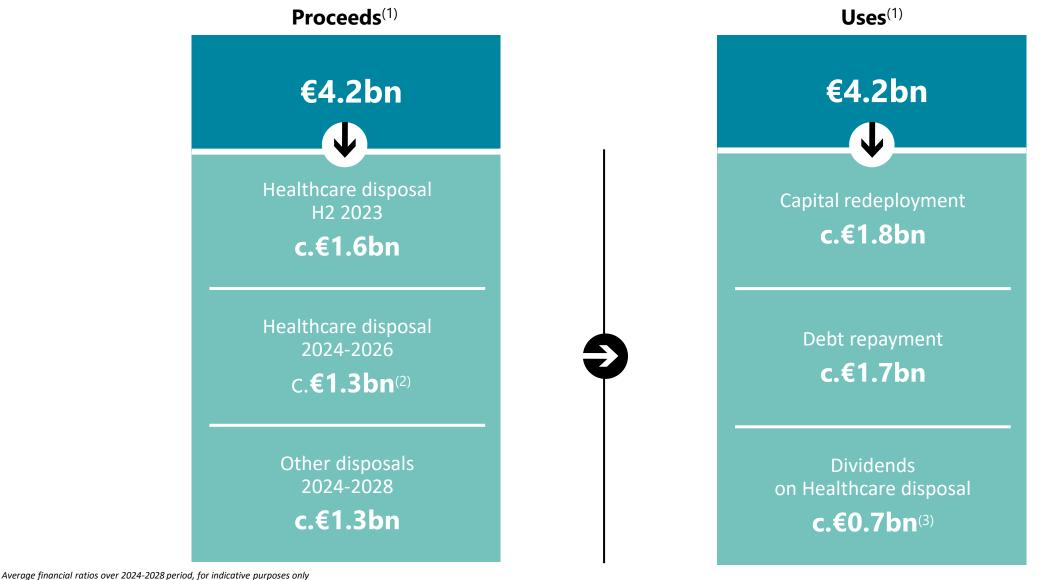
Maintaining a solid balance sheet...

Debt ratios	 LTV ratio including duties [30-35]% Robust ICR level > c.4x Low Net debt / EBITDA < c.9x
Liquidity	 Large amount of undrawn credit lines Proactive management of debt maturities Diversified funding structure
Hedging policy	 Debt fully hedged until 2026 > 85% over the plan horizon



INTRODUCTION: NEW STRATEGIC PLAN RESHAPE 2024-2028

... by well balancing investment and debt repayment



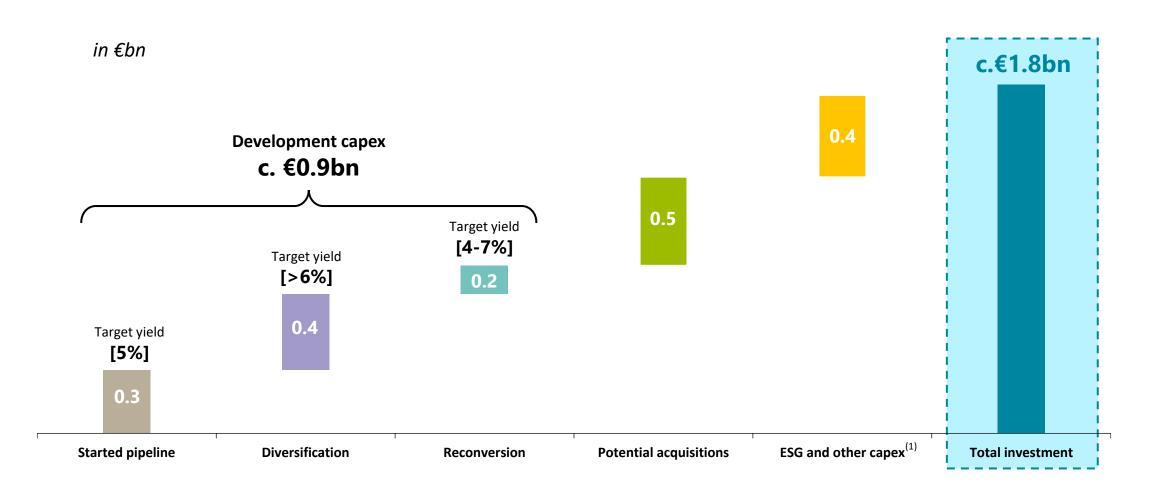
(1) Excluding annual cash flows and recurring dividends

(2) Amount estimated as of December 31, 2023, assuming completion of stages 2 and 3 of Healthcare disposal

(3) Including $\notin 0.4bn$ from stage 1 of Healthcare disposal completed in H2 2023

CSR Investor Presentation - 14

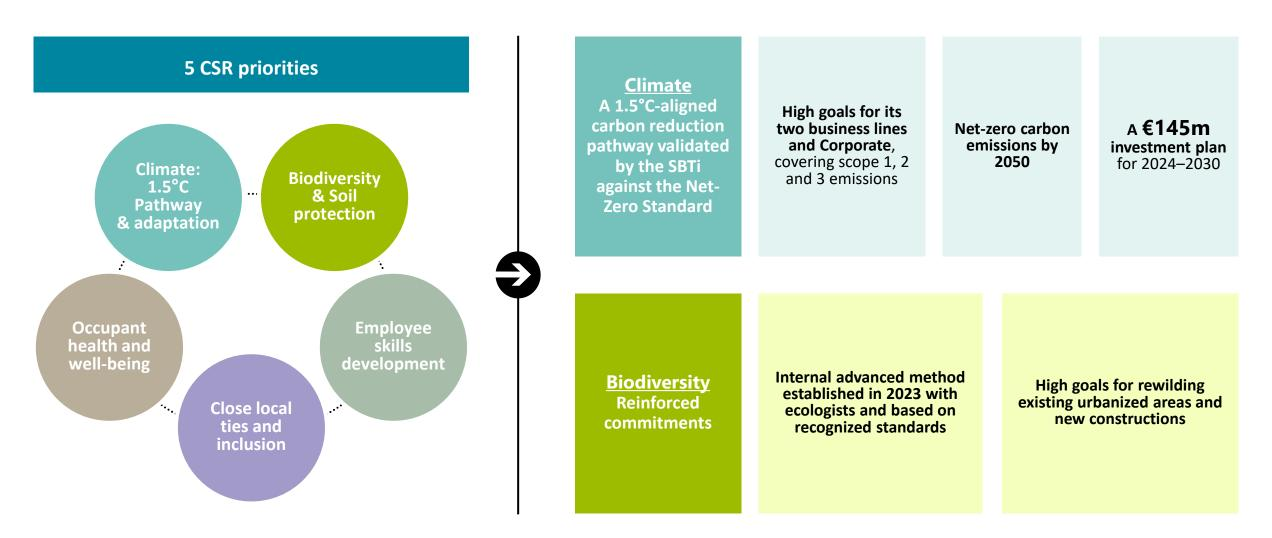
€1.8bn redeployment plan over 2024-2028 to generate €120m of additional revenues





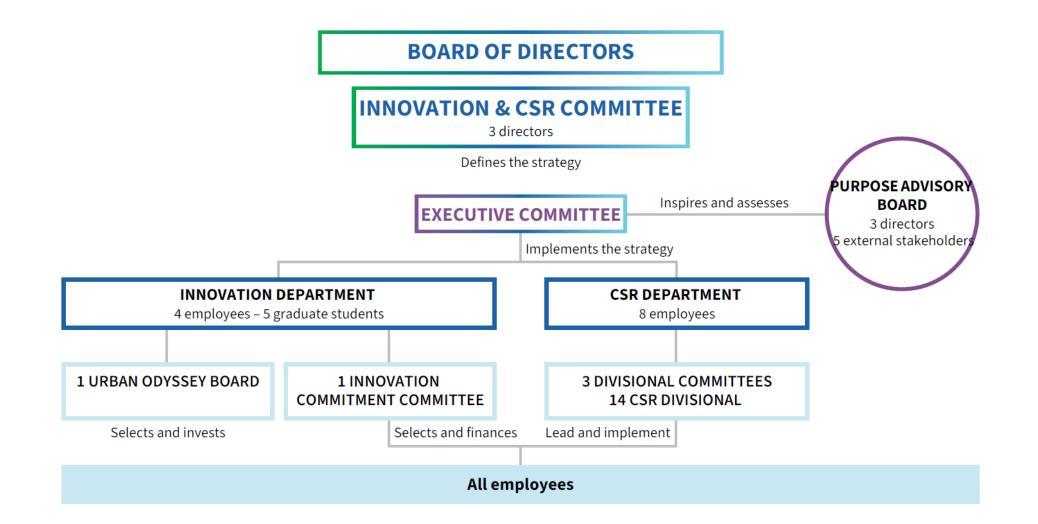


CSR at the core of our strategy





A dedicated and supportive governance (1/2)

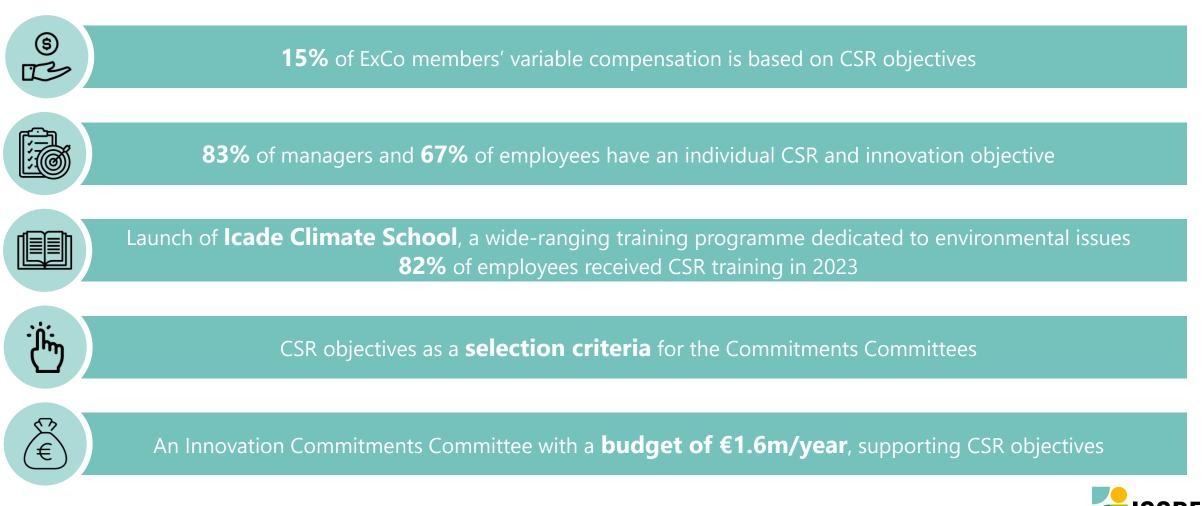




CSR STRATEGY OVERVIEW

A dedicated and supportive governance (2/2)

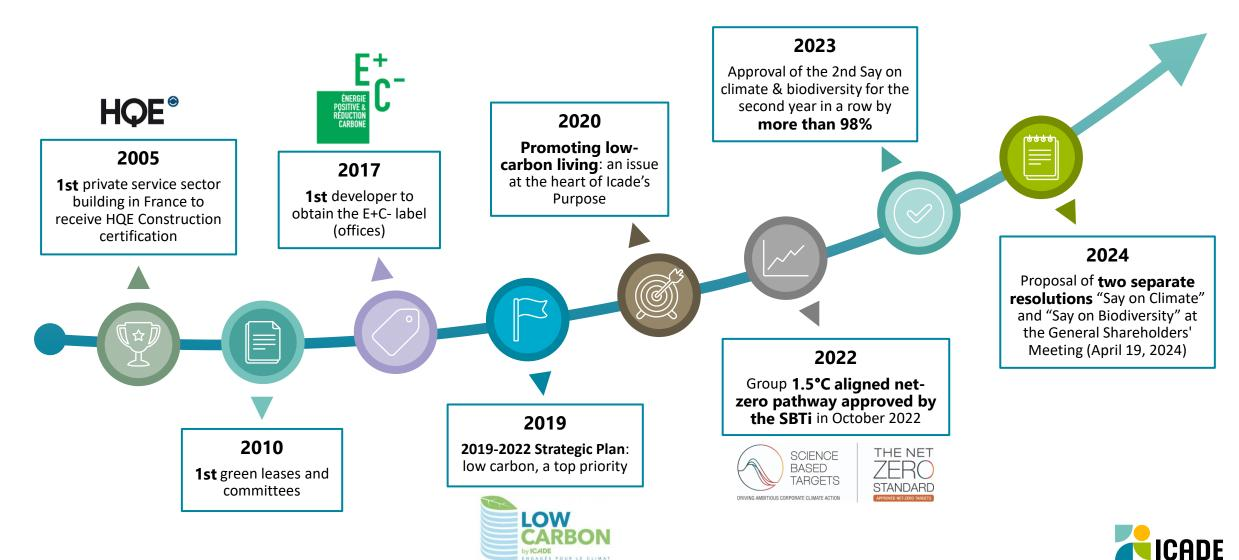
CSR Commitments involve the entire management structure and are incorporated in the company's overall strategy, with innovation as a cross-cutting issue



CSR Investor Presentation • 19



A well-established low-carbon track record, a top priority for almost 20 years



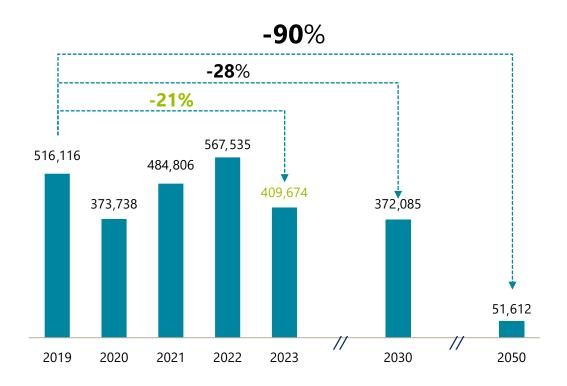


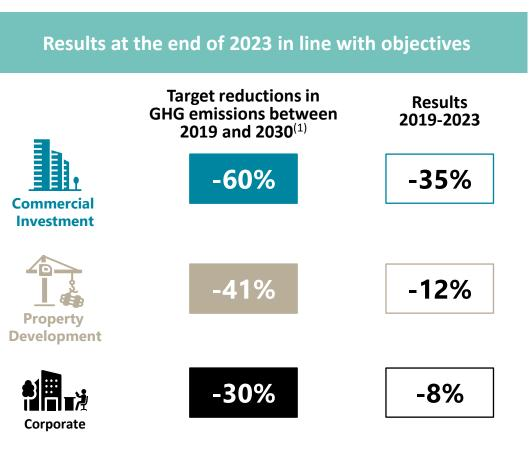
A low carbon strategy aligned with a 1.5°C pathway





Ambitious goals over the medium term and a sharp drop in GHG emissions in 2023



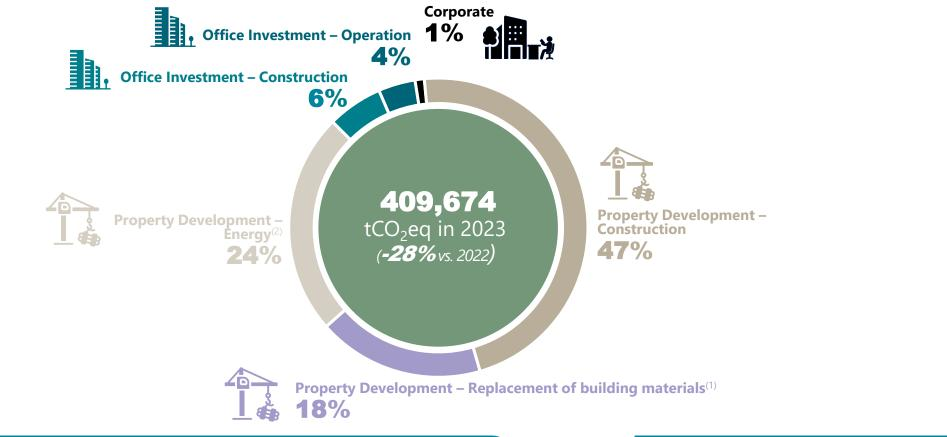




(1) Carbon reduction targets for 2019–2030 for Icade's two divisions (in kg CO2eq/sq.m) and Corporate (in tCO2eq)

Icade's carbon footprint in 2023

Breakdown of Icade's GHG emissions in 2023⁽¹⁾





Property development is the **main contributor** to Icade's carbon footprint



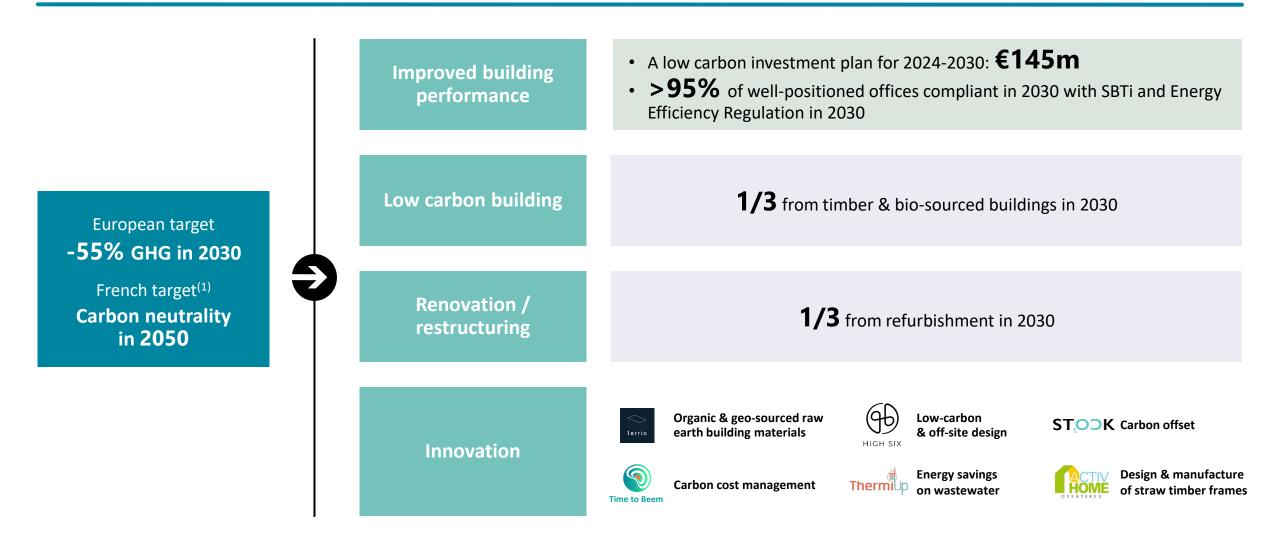
99% of scope 3 and **1%** of scope 1 and 2



CSR Investor Presentation - 23

(1) On the SBTi commitment perimeter(2) Over a 50-year horizon

Building a low carbon city with strong 2030 commitments

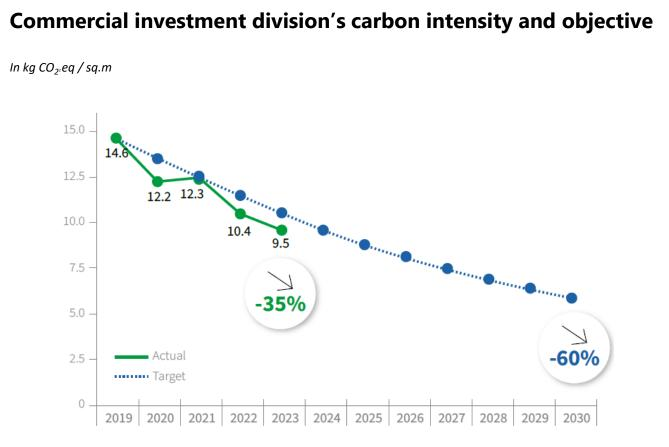


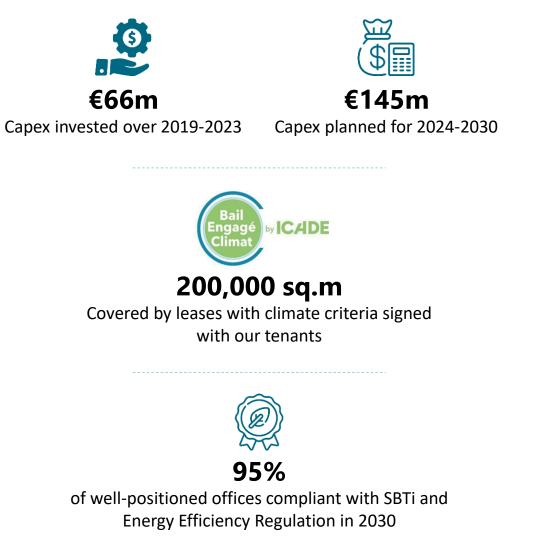


COMMERCIAL INVESTMENT

LOW CARBON STRATEGY

Commercial investment – Committed with our tenants







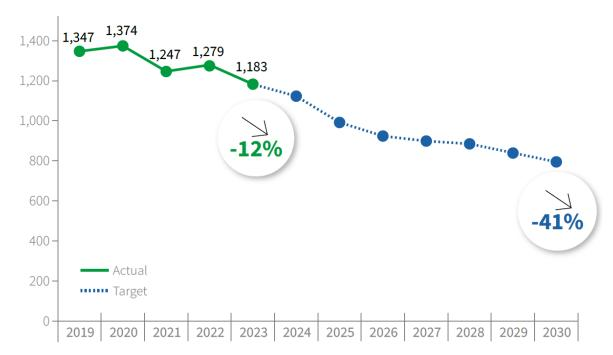
LOW CARBON STRATEGY

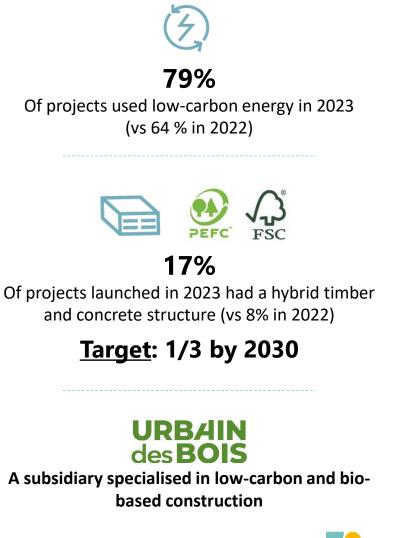
Property development – Ramp up low-carbon construction



(based on a life-cycle assessment over a 50-year horizon)

In kg CO_{2²}eq / sq.m







LOW CARBON STRATEGY

Projects involving start-ups, a differentiating factor in tender process

Guillot-Bourdeix building (ex-CIRC) – Lyon

A co-development (Icade and Redman) of a **8,000 sq.m** building, using Terrio and Activ Home as low carbon solutions





Inspir'Avignon mix uses district – Avignon

A **43,000 sq.m** mixed-use project won by Icade and PrimoSud in 2023, using High Six solution to reach its low carbon objectives & achieve the best labels and regulatory standards





Bellecombe tertiary building – Lyon

An office building of **5,000 sq.m** – using Terrio as low carbon solution



RE2025 target



Arcade – Le Plessis-Robinson

A large-scale conversion project using ThermiUp's solution (recovery of fatal energy from gray water) and reusing materials from office buildings







CARB

An ambitious and responsible carbon offsetting policy



in France

An unwavering approach

- Complementary: carbon offsetting⁽²⁾ in addition to reduction efforts
- **Reliable**: projects with best labels & standards sourced from rigorously selected partners
- Local: projects carried out throughout France
- With both social and environmental benefits: positive impact on biodiversity, socio-economic, water and soil

Labarthe Bleys (81) – Afforestation of agricultural land

Committed partners and innovative tools





- Afforestation of 5.5 ha
- 2,780 trees (poplars, cedars)
- Label "bas carbone"
- Forest-certified PEFC
- **1,094** tons of CO₂ offset
- 12 local jobs



(1) Offset of the emissions from the Commercial Investment Division calculated from 2019 to 2023, and for the Corporate scope in 2022 and 2023. Expanding this initiative to include the Property Development division will also be examined.

(2) Consists of financing projects conducted by third parties whose activities reduce or sequester CO₂ emissions in France or abroad. (1 tonne of CO2 offset = 1 credit)



3.





Our approach

Measuring the impact

Avoiding, reducing & rewilding



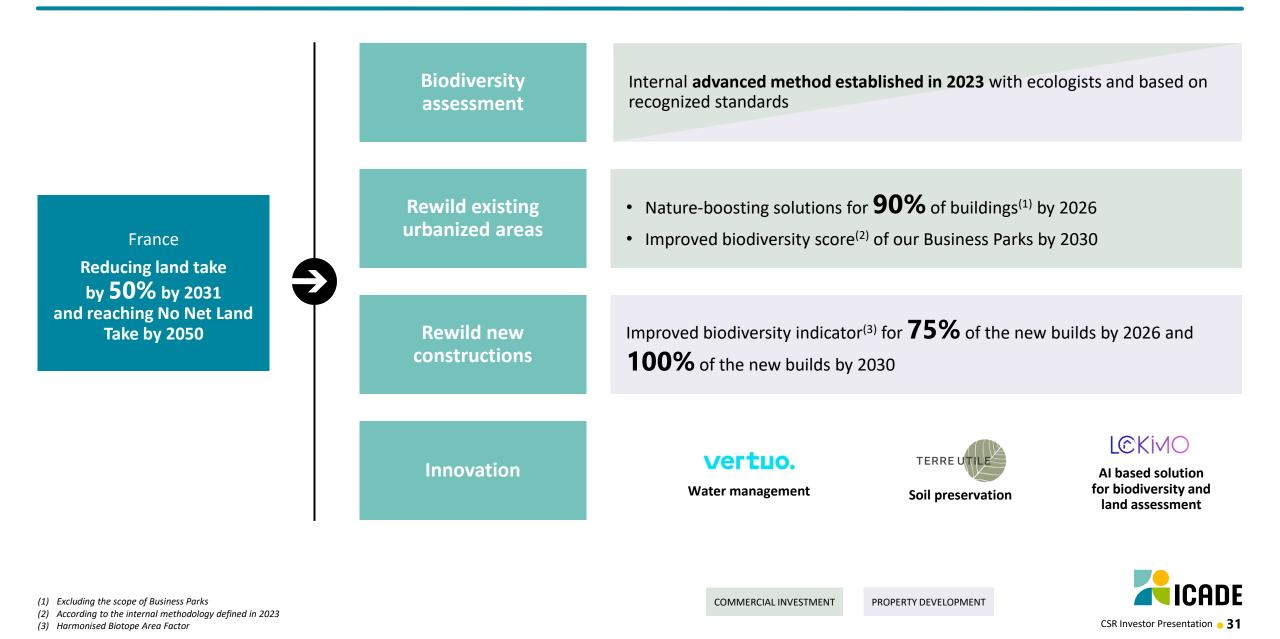
1

2

Contributing to restoring the most fragile ecosystems

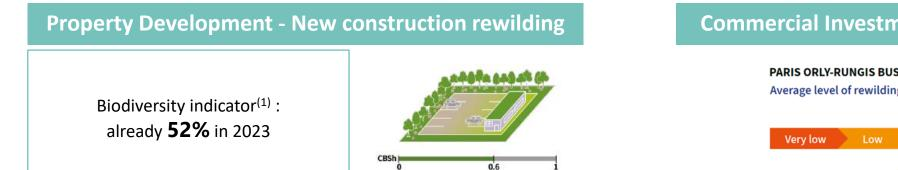


Building a city promoting nature and biodiversity, with strong 2030 commitments



BIODIVERSITY STRATEGY

Our achievements on biodiversity



Commercial Investment – Business Parks' rewilding



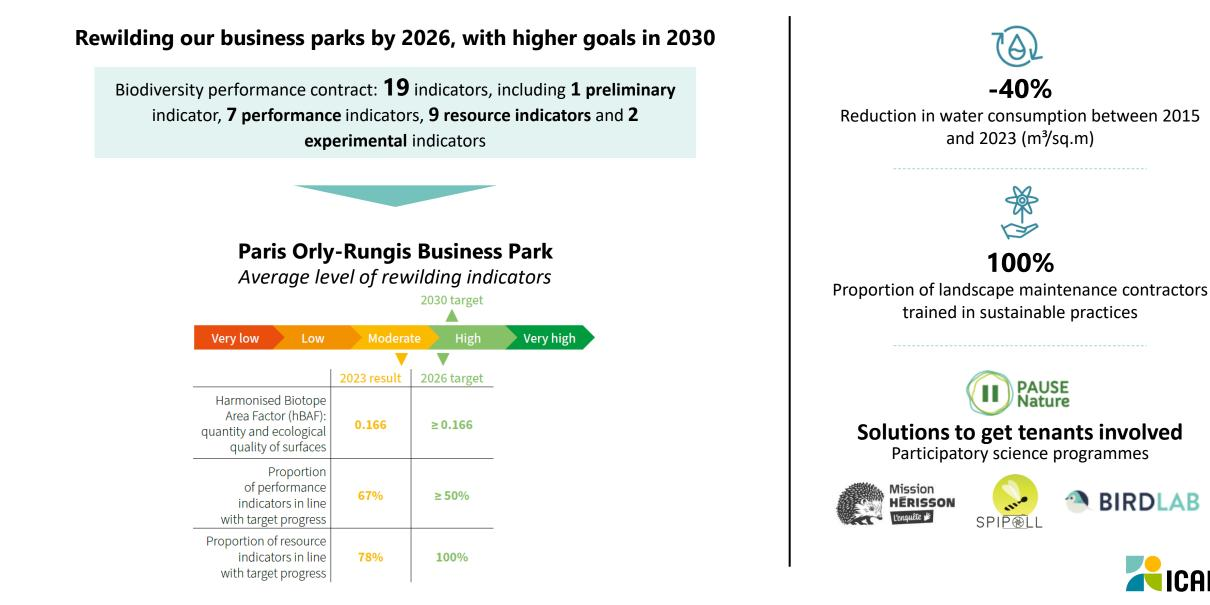
Ecosystem restoration		
Partnership with Nature 2050 1 sq.m of land developed for the Commercial Investment Division's construction projects = 1 sq.m of natural habitat restored 216,000 sq.m of ecosystems restored since 2016 thanks to Icade's contribution, including 4,500 sq.m in 2023 NATURE 2 00 50	€1m allocated between 2016 and 2023	CREATION OF ECOLOGICAL PONDS AND SMALL FAUNA PASSAGES (Rueil-Malmaison, Hauts-de-Seine)



٠

٠

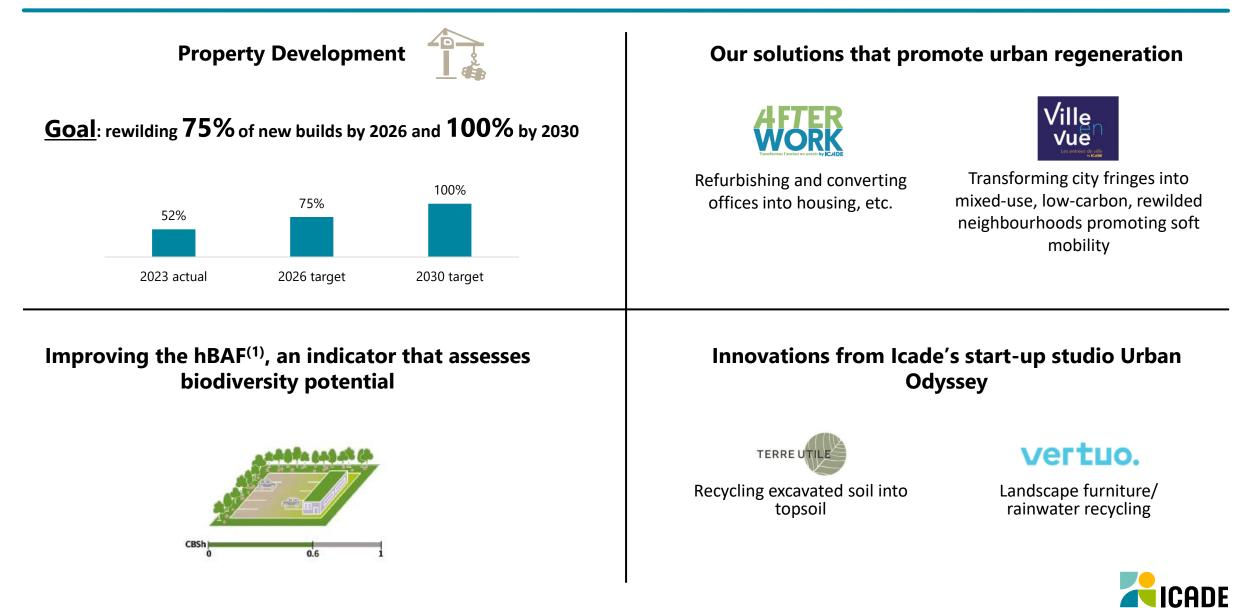
Biodiversity preservation and soil protection strategy – Commercial investment



CSR Investor Presentation - 33

BIODIVERSITY STRATEGY

Biodiversity preservation and soil protection strategy – Property development



CSR Investor Presentation - 34

Parc des Arts (Marseille) – Significant improve in the rewilding indicator



Improvement of the rewilding indicator hBAF from **0.12** pre-project to **0.46** planned post-project

On a 12,000 sq.m plot of land

- Over **50%** of green areas vs. **20%** initially
- **450** trees including **85** preserved
- Semi-permeable paths



OTHER CSR RESULTS

4.



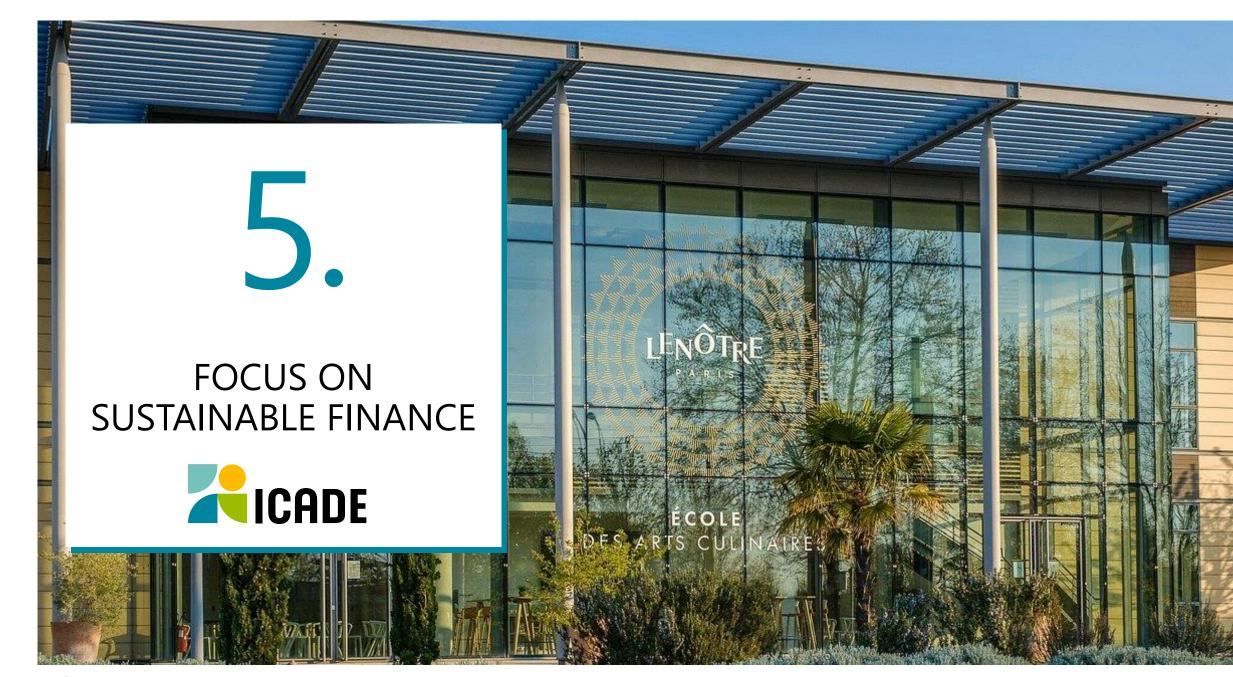


Solid 2023 results on environmental and social issues

	Indicator	Results 2023	Target 2023	
Best certification and labelling standards	Proportion of homes covered by an environmental certification or label	42 %	35 %	
	Proportion of offices over 1,000 sq.m covered by an environmental certification or label	100 %	100 %	
Close local ties and inclusion	Proportion of affordable or inclusive housing	50 %	30 %	(
Occupant health and well-being	Tenant Net Promoter Score (NPS) – Commercial Investment	+ 14 ⁽¹⁾	Positive and improving	
	Buyer Net Promoter Score (NPS) on project completion – Property Development	Positive	Positive	
Employee skills development	Proportion of employees having received CSR training, on average over the 2023-2026 period 82 %		90 % ⁽²⁾	
Diversity	Proportion of women managers	36 %	40 % ⁽²⁾	(
+6 in 2022		Target achieved	In progress	

CSR Investor Presentation - 37

(1) +6 in 2022
(2) Target in 2026




LENÔTRE CULINARY SCHOOL (Paris Orly-Rungis Business Park, Val-de-Marne)

A continuous focus on sustainable financing

New Green Financing framework in Nov. 2021 . More ambitious eligibility criteria⁽¹⁾ for buildings and/or capex financed by green debt instruments, enhancing them with the criteria included in EU Taxonomy

65% of the Group's total financing is sustainable: +21 bps vs. Dec 22

- **100%** of sustainable **bank financing** as of Dec. 2023
- Green bonds: €1.75bn for a total of c.€3.2bn identified eligible assets⁽²⁾



E3C2 rating, HQE Excellent, BBCA V3, LEED Gold & BREEAM Excellent



(1) Eligible buildings must have at least HQE Excellent and/or BREEAM Excellent and/or LEED Platinum certification, and/or an energy consumption at least 10% below regulatory thresholds (NZEB regulation29), and/or a 30% reduction in their energy consumption after renovation. Eligible capex should aim at improving energy efficiency, increasing renewable energy capacity or developing sustainable mobility

(2) In operation or under development





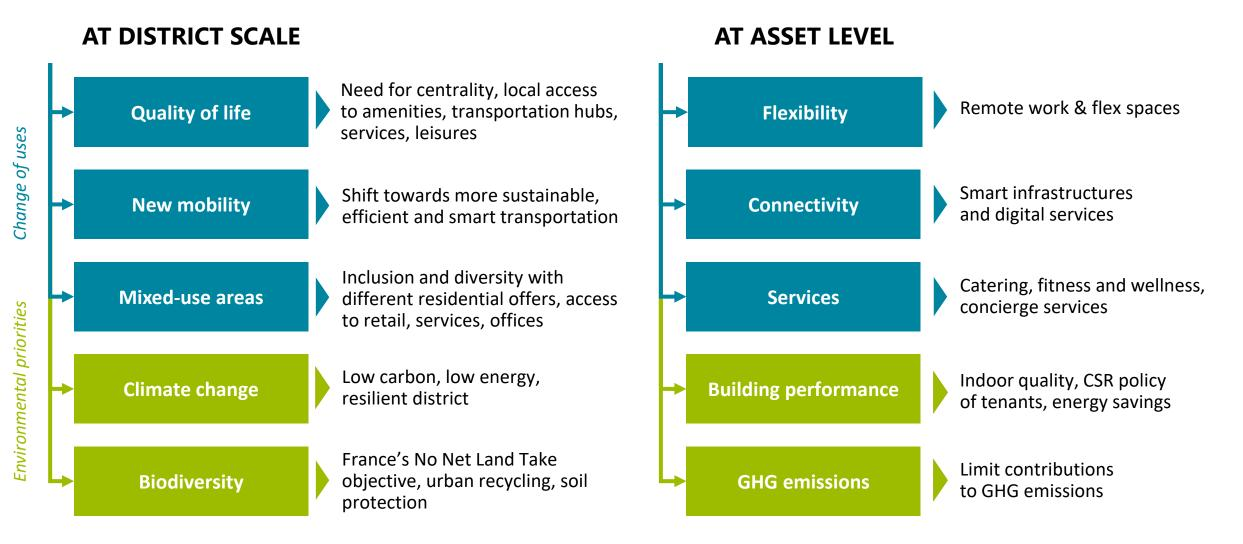






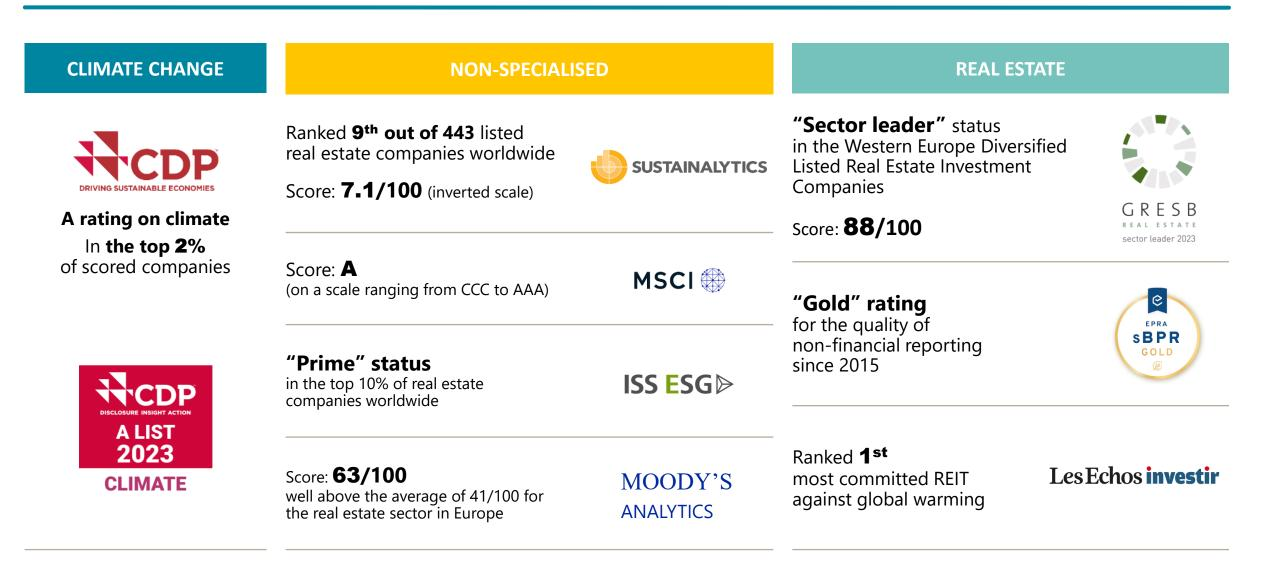


Reinventing the city in response to new needs and challenges





Leading position confirmed in 2023 by CSR rating agencies and rankings





EU Taxonomy reporting: alignment between financial and non-financial reporting

	Scope	Total IFRS as of 12/31/2023 (in €bn)	Eligible activities as of 12/31/2023 (in %)	Aligned activities as of 12/31/2023 (in %)	
Revenue	Rental income from investment property and revenue based on the POC method (off-plan sale or property development agreement)	1.5	95%	36%	
Орех	Purchases used and outside services	Non-material impact in 2023, based on the taxonomy's current definition			
Сарех	Acquisition cost of investment property and construction costs capitalised during the period	0.3	91 %	51%	

